Volume 9, No. 1, January-February 2018



International Journal of Advanced Research in Computer Science

RESEARCH PAPER

Available Online at www.ijarcs.info

SMART CROP FIELD IRRIGATION IN IoT ARCHITECTURE USING SENSORS

M.Savitha MCA M.Phil Scholar [Part Time] Department of Computer Science PKR Arts College for Women Gobichettipalayam, India O.P.UmaMaheswari Assistant Professor Department of Computer Science PKR Arts College for Women Gobichettipalayam, India

Abstract: This Paper deals with the improvement of growth of crops by means of managing and monitoring the soil texture. The automated irrigation system has been designed and implemented helps the farmers efficiently by all means. The system developed is very useful and works in cost effective manner. It manages the water consumption to a greater extent mainly during the rainy season. It needs minimal maintenance and the power consumption is also greatly reduced. This system can be used in large field. The crop productivity increases and the wastage of crops is very much reduced using this irrigation system. The developed system is more helpful and gives more feasible results. Prediction system can be developed with the help of the data obtained using sensors.

Keywords: Internet of Things(IoT), smart irrigation, sensors, IoT architecture, Arduino board ,ThingSpeak Application.

1.INTRODUCTION:

An Internet of Things is a kind of system provided with interrelated computing devices, mechanical and digital machines, things, animals or people that exhibit distinctive identifiers so as to transfer data over through a network without manpower or human-computer interaction (HCI). It was predicted that IoT will consist of about 30 billion objects by 2020.

2.LITERATURE SURVEY:

The Internet is the global system of interconnected networks that enables TCP/IP to connect billions of worldwide devices.

In diverse set of areas many intelligent applications have been developed but all of these applications are not readily available. However this preliminary research indicates the potential of IoT in improving the quality of life. Some uses of IoT applications are home automation, fitness tracking, health monitoring, environment protection, smart cities, and industrial manufacturing.

2.1 Home Automation

MavHome presents an intelligent agent, where various prediction algorithms have been used to perform automated tasks in response to user triggered events and adapts itself to the routines of the inhabitant [1]. A prediction algorithm predicts the sequence of events in a home. A sequence matching algorithm manages the sequences of events in a queue and also stores their frequency. This prediction is based on match length and frequency but other applications use compression based prediction and Markov models [2].

Sixsmith et al used low cost infrared sensor array technology for providing information regarding the location, size, and velocity of a target object.Many smart phone based applications are available to detect a fall on the basis of readings from

the accelerometer and gyroscope data [3].

Smart home applications have challenges and issues too[4]. Security and privacy [5] is the most important one among

them because all the data inform of events that takes place in the home is being recorded.

Smart home systems are made to address the owners if they detect any abnormalities which can be achieved using Artificial Intelligence and machine learning algorithms. Reliability is considered as an issue because there is no system administrator to monitor the system[5].

2.2 Smart Cities

2.2.1 Smart Transport

Smart transport application manages day to day traffic in cities using sensors and process intelligent information systems. . [6] implemented a vehicle tracking system for managing traffic surveillance using video sequencing captured on the roads.

Smart transport does not responsible for managing traffic conditions but also gets rid of the safety of people travelling in vehicles, which is mainly in the hands of drivers. IoT applications are developed to help drivers to become safe. Such applications monitor driving behavior of drivers and help them to enable safe drive by detecting when they are feeling drowsy or tired and helping them to deal with it [7].

A smart phone application designed by White et al. detects the happening of an accident with the help of an accelerometer and acoustic data[8].

2.2.3 Smart Water Systems and Entertainment:

Due to the scarcity in the availability of water in most parts of the world, it is more vital to manage the water resources effectively. As a result, most cities are ready to imply smart solutions that place a lot of meters on water supply lines and storm drains. It has been implemented in the existing work by Hauber-Davidson and Idris [9].They describe various designs for smart water meters.They can also help us predict flooding.

Social life and entertainment plays an important role every individual's life. Many applications have been created, to keep track of the human activities. The term opportunistic IoT refers to sharing of information within opportunistic devices based on the movement and availability of contacts[10]. Logmusic is a type of entertainment application, encourages music on the basis of weather, time, temperature, and location [11].

2.2.4 Smart Environment and Agriculture

Internet of Things based farming techniques enables and expects to produce much food production in this current era [12].

Pesticide residues in crop production are detected using an Acetylcholinesterase biosensor device. . Consumers can scan the QR code and check the amount of pesticides in it from the knowledge of a centralized database and decide to buy or not [13].

2.2.5 Health and Fitness

Stress recognition applications are fairly popular[14]. [K. Frank, et al., 2013] nowadays. In the paper [15], a smart mat is being to count the number of exercise steps performed.

2.2.6 Supply Chain and Logistics

Bo and Guangwen [16] explained about an information transmission system for supply chain management, based on the Internet of Things.

2.2.7 Energy Conservation

Some of the IoT applications assigned in smart grid are online monitoring of transmission lines for disaster prevention and efficient use of power in smart homes by indulging smart meter to monitor total energy consumption [17].

The central issues are how to achieve full interoperability between interconnected devices, and how to provide them with a high degree of smartness by enabling their adaptation and autonomous behavior.

3.SYSTEM METHODOLOGY AND IMPLEMENTATION:

Arduino Controller

Arduino is an open-source based hardware and software consisting of a circuit board, which can be programmed, referred to as a microcontroller and instant software called Arduino. Integrated Development Environment has been used to write and upload the computer code to the physical board.




Figure 4.1 Connections Established on Arduino Controller According to the table 1, circuit board includes eight types of components.

Table 1	Cost of	Making	Circuit	Board

Board Utilities	Cost
Arduino board	2500
Wifi module board	850
Motor	300
Temperature Sensor	50

Soil moisture sensor	800
Rain fall sensor	250
2 channels relay	450

Three sensors namely soil, temperature and rainfall sensors are connected to a wi-fi module to store the details about the field and to display it sequentially. It is then connected to the controller. Then the data send to the relay unit to perform on and off operation of the motor. All details about the field are viewed directly with the help of ThingSpeak application mainly designed for IoT application. In this work, we successfully developed a system that can help in an automated irrigation system by analyzing the moisture level of the ground. The grounded sensors all around the farming land will give notification about the need of water and accordingly it will be supplied. Application is developed by using Embedded C Programming.

4.RESULTS AND DISCUSSIONS:

This work in paper helps the farmers monitor crop-field using sensors (soil moisture, temperature, humidity, Light) and automate the irrigation system. Operations are controlled through remote device or computer connected to Internet and the operations will be performed by interfacing sensors, Wi-Fi modules. Operations are controlled through remote device or computer connected to Internet and the operations will be performed by interfacing sensors, Wi-Fi modules.

This project application is designed in such a way to analyze the data received and to check with the threshold Values of moisture, humidity and temperature. The decision making is done at server to automate irrigation. If soil moisture value greater than 500 means soil considered as dry condition so motor is switched On automatically. If soil moisture value less than 500 means soil considered as wet condition so motor is switched Off automatically. If rain fall sensor value above 400 means there is no water fall in cropfield so motor is switched On automatically. If rain fall sensor value less than 400 means soil considered as wet condition it has water fall so motor is switched Off automatically. If Temperature level of the field area above 40 means there is high temperature in crop-field so motor is switched On automatically. If Temperature level of the field area less than 40 means it has consider normal temperature so at the moment motor is switched Off automatically. Relay is used to perform on/off operation efficient manner.

The farmer can monitor the crop field. The web application also used to monitor the dynamic crop field information using Iot server. To control the arduino the processing IDE is used. The webpage and arduino can be communicated using the processing IDE. The processing is a open source like arduino IDE which includes text editor, compiler and display window. The serial library in the processing is used to read and write data to and from external devices. Soil moisture measurement unit is m3/m3 (cubic meters) so we can convert this values to mm.

M.Savitha et al, International	Journal of Advanced	Research in Computer	Science, 9 (1), Jan-Feb	0 2018,302-306
--------------------------------	---------------------	-----------------------------	-------------------------	----------------

ategory:	
Session	Basic options for your PuTTY session
Logging	Specify the destination you want to connect to
E Terminal	Serial line Speed
Bell	COM41 9600
- Window	Connection type: Raw Telnet Rlogin SSH Serial
	Load, save or delete a stored session Saved Sessions Default Settings Load Save Delete
Serial	Close window on exit: Always Never Only on clean exit

Figure 4.1 Serial Port Configuration

Figure 4.1 specifies serial port connection between board and the system. To access the wifi mode the serial port is needed. Click the putty icon from the IoT programming field. Here we can find the serial port COM41 at speed 9600.



Figure 4.2 Iot Server Login

The above figure 4.2 shows the IoT server login screen in which we can able to view the details of all the three sensors namely soil, temperature and rainfall at any time. This data will be shown as graph in ThingSpeak Application with specific date and time aspects.

The user has to create an account and then he can log into the application with the proper username and

password. In ThingSpeak application, the user can clearly view the details about the field through sensors and may know the climatic conditions like moisture, humidity, rainfall, etc. Once the Sign in process gets over the user can login and get the up to date details about the field as shown in Figure 4.3.

i-ThingSpeak.laT x	m/ login					صا ست م و ¢ و ¢
□ ThingSpeak [™]	Channels	Apps	Community	Support +	How to Buy	Log In Sign Up
Email Address						
savithainmail@gmail.com						
Password						
Forgot your password?						
Sign In						
New user?						
Sign up for the first time						
		1				
Community Documentation	Tutorials Te	rms Priv	acy Policy		🛉 🗹 🗧 🔽 🛛 © 201	7 The MathWorks, Inc.

Figure 4.3 Home Screen of ThingSpeak Application

Signed in successfully. My Channels Vest Channel Collect data in a ThingSpeak device, irom another channel web. Name Created Updated At Click New Channel to create a)
New Clarmal Collect deta in a ThingSpeak device, from another channel web.	
New Created Updated At Click New Channel to create A	LISSIE
non- create operant	
	te a new
Agri_IOT 2017-09-11 2017-09-11 09:57 Cick on the column headers:	
Agri_JOT 2017-09-11 2017-09-11 08:27 Learn to create channels, se tearsform data.	
Learn more about ThingSpec	

Figure 4.4 Graph representation of sensors using ThingSpeak

Figure 4.4 represents the graph for all sensors especially the time of creation, updation with year, date and time.

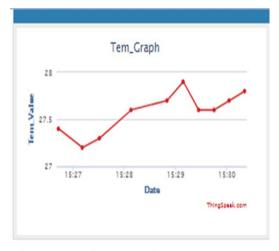


Figure 4.5 Performance of Temperature Sensor

Above figure 4.5 shows the performance of temperature sensor in the field. In this graph the temperature is found to be 27.4, 27.1, 27.3, 27.5, 27.7, and so on. Here 15 declare the data and 27, 28, 29, and 30 specifies the minutes respectively.

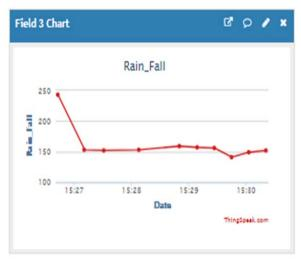


Figure 4.6 Performance of Rain fall Sensor

Above figure 4.6 represents the rainfall found in the soil. In this graph the rainfall is found 249 on 15^{th} in 27^{th} minute, rainfall is found 150 on 15^{th} in 28^{th} minute, rainfall is found 151 on 15^{th} in 29^{th} minute, rainfall is found 150 on 15^{th} in 30^{th} minute respectively.

The Following figure 4.7 represents the Soil moisture Sensor in the field. Soil moisture measurement unit is m3/m3 (cubic meters) and we can convert this value to mm. In this graph, the soil moisture is found 444 on 15^{th} in 27^{th} minute, 438 on 15^{th} in 28^{th} minute, 444 on 15^{th} in 29^{th} minute, 442 on 15^{th} in 30^{th} minute respectively.

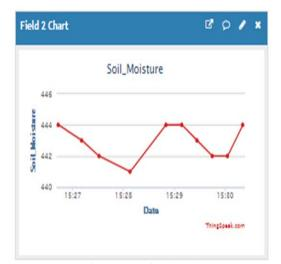


Figure 4.7 Performance of Soil moisture Sensor

5.CONCLUSION AND FUTURE ENCHANCEMENt:

5.1 Conclusion:

In this work, we successfully developed a system that can help in an automated irrigation system by analyzing the moisture level of the ground. The grounded sensors all around the farming land will give notification about the need of water and accordingly it will be supplied. To achieve this, arduino controller promotes the remote irrigation system. The proposed system can be sited at the remote location and required water provides for plantation whenever the humidity of the soil goes below the set-point value.

Mainly the arduino controller based irrigation system can work constantly for indefinite time period, even in abnormal circumstances. If the plants get water at the proper time then it helps to increase the production up to 40 %. This system can be used to irrigate very large areas as it only needs to divide the whole land into number of sectors and single controller can control the whole process. It saves human energy, time, cost, etc. In case of irrigation, the other factors like temperature, rainfall and soil can be checked continuously and accordingly the information is supplied the user. It is also possible to correct the various parameters through the controller programming and user will get the required information.

5.2 Future Enchancement:

In the future, the prediction system can be developed based on the information gathered in the specific area. In the particular area the soil moisture is estimated following the temperature and rainfall. According to the area the prediction data varies and it is provided to the farmers so that they can plan to their farming. In addition to this, if the tank is empty automatic filling technology can also be implemented through wireless sensor technology

6. REFERENCES

 D. J. Cook, M. Youngblood, E. O. Heierman III et al., 2003. MavHome: an agent-based smart home, in Proceedings of the 1st IEEE International Conference on Pervasive Computing and Communications (PerCom '03), pp. 521–524.

- [2]. S. K. Das, D. J. Cook, A. Bhattacharya, E. O. Heierman III, and T.-Y. Lin, 2002. The role of prediction algorithms in the MavHome smart home architecture. IEEE Wireless Communications, 9(6):77–84.
- [3]. A. Sixsmith and N. Johnson, 2004. A smart sensor to detect the falls of the elderly, IEEE Pervasive Computing, vol 3(2):42–47.
- [4]. W. Keith Edwards and R. E. Grinter, 2001. At home with ubiquitous computing: seven challenges. In Ubicomp 2001: Ubiquitous Computing, pp. 256–272.
- [5] .R. J. Robles and T.-H. Kim, 2010. A Review on security in smart home development. International Journal of Smart Home, vol. 15.
- [6] S.-H. Yu, J.-W. Hsieh, Y.-S. Chen, and W.-F. Hu, 2003. An automatic traffic surveillance system for vehicle tracking and classification. In Image Analysis, pp. 379– 386.
- [7]. W. Hu, X. Hu, J.-Q. Deng et al., 2014. Mood-fatigue analyzer: towards context-aware mobile sensing applications for safe driving. Journal of Electrical and Computer Engineering 25 in Proceedings of the 1st ACM Workshop on Middleware for Context-Aware Applications in the IoT (M4IOT '14), pp. 19–24.
- [8] J. White, C. Thompson, H. Turner, B. Dougherty, and D. C. Schmidt, 2011. WreckWatch: automatic traffic accident detection and notification with smartphones. Mobile Networks and Applications, 16(3):285–303.
- [9] .G. Hauber-Davidson and E. Idris, 2006. Smart water metering Water. vol. 33(3):56–59.
- [10] .B. Guo, D. Zhang, Z. Wang, Z. Yu, and X. Zhou, 2013. Opportunistic IoT: Exploring the harmonious interaction between human and the internet of things, Journal of Network and Computer Applications, vol. 36(6): 1531– 1539.

- [11]. M. Lee and J.-D. Cho, 2014. Logmusic: context-based social music recommendation service on mobile device. in Proceedings of the ACM International Joint Conference on Pervasive and Ubiquitous Computing (UbiComp '14), pp. 95–98.
- [12]. K.-H. Chang, 2014. Bluetooth: a viable solution for IoT. IEEE Wireless Communications, 21(6):6–7
- [13] .G. Zhao, Y. Guo, X. Sun, and X. Wang, 2015. A system for pesticide residues detection and agricultural products traceability based on acetylcholinesterasebiosensor and internet of things. International Journal of Electrochemical Science, 10(4):3387–3399.
- [14]. K. Frank, P. Robertson, M. Gross, and K. Wiesner, 2013. Sensorbased identification of human stress levels. In Proceedings of the IEEE International Conference on Pervasive Computing and Communications Workshops (PerCom Workshops '13), pp. 127–132.
- [15]. M. Sundholm, J. Cheng, B. Zhou, A. Sethi, and P. Lukowicz, 2014. Smart-mat: recognizing and counting gym exercises with lowcost resistive pressure sensing matrix. In Proceedings of the ACM International Joint Conference on Pervasive and Ubiquitous Computing (UbiComp '14), pp. 373–382.
- [16]. Y. Bo and H. Guangwen, 2009. Supply chain information transmission based on RFID and internet of things. In Proceedings of the Second ISECS International Colloquium on Computing, Communication, Control, and Management (CCCM '09), pp. 166–169.
- [17] J. Liu, X. Li, X. Chen, Y. Zhen, and L. Zeng, 2011. Applications of internet of things on smart grid in China. In Proceedings of the 13th International Conference on Advanced Communication Technology: Smart Service Innovation through Mobile Interactivity (ICACT '11), pp. 13–17.