

International Journal of Advanced Research in Computer Science

RESEARCH PAPER

Available Online at www.ijarcs.info

Anti-synchronization of T and Cai Systems by Active Nonlinear Control

Dr. V. Sundarapandian Professor, Research and Development Centre Vel Tech Dr. RR & Dr. SR Technical University Avadi, Chennai-600 062, INDIA E-mail: sundarvtu@gmail.com

Abstract: The purpose of this paper is to study chaos anti-synchronization of identical T systems (Tigan and Opris, 2008), identical Cai systems (Cai and Tan, 2007), and non-identical T and Cai chaotic systems using active nonlinear control. Sufficient conditions for achieving anti-synchronization of the identical and different T and Cai systems using active nonlinear control are derived based on Lyapunov stability theory. Since the Lyapunov exponents are not required for these calculations, the nonlinear feedback control method is effective and convenient to anti-synchronize identical and different T and Cai systems. Numerical simulations are also given to illustrate and validate the anti-synchronization results for T and Cai systems.

Keywords: Chaos, Anti-synchronization, Nonlinear Control, T System, Cai System, Active Control.

I. INTRODUCTION

Chaotic systems are dynamical systems that are highly sensitive to initial conditions. This sensitivity is popularly referred to as the *butterfly effect* [1].

Since the pioneering work of Pecora and Carroll [2], chaos synchronization has attracted a great deal of attention from various fields and it has been extensively studied in the last two decades [2-17], Chaos theory has been explored in a variety of fields including physical [3], chemical [4], ecological [5] systems, secure communications [6-8] etc. In the recent years, various schemes such as PC method [2], OGY method [9], active control [10-12], adaptive control [13-14], time-delay feedback approach [15], backstepping design method [16], sampled-data feedback synchronization method [17], sliding mode control method [18], etc. have been successfully applied to achieve chaos synchronization.

Recently, active control has been applied to antisynchronize two identical chaotic systems [19-20] and different hyperchaotic systems [21].

In most of the chaos anti-synchronization approaches, the master-slave or drive-response formalism is used. If a particular chaotic system is called the *master* or *drive* system and another chaotic system is called the *slave* or *response* system, then the idea of the anti-synchronization is to use the output of the master system to control the slave system so that the states of the slave system have the same amplitude but opposite signs as the states of the master system asymptotically. In other words, the sum of the states of the master and slave systems are expected to converge to zero asymptotically when anti-synchronization appears.

This paper has been organized as follows. In Section II, we give the problem statement and our methodology. In Section III, we discuss the chaos anti-synchronization of two identical T systems ([22], 2008). In Section IV, we discuss the chaos anti-synchronization of two identical Cai systems ([23], 2007). In Section V, we discuss the anti-synchronization of T and Cai

systems. In Section VI, we present the conclusions of this paper.

II. PROBLEM STATEMENT AND OUR METHODOLOGY

Consider the chaotic system described by the dynamics

$$\dot{x} = Ax + f(x) \tag{1}$$

where $x \in \mathbf{R}^n$ is the state of the system, A is the $n \times n$ matrix of the system parameters and $f : \mathbf{R}^n \to \mathbf{R}^n$ is the nonlinear part of the system. We consider the system (1) as the *master* or *drive* system.

As the *slave* or *response* system, we consider the following chaotic system described by the dynamics

$$\dot{\mathbf{y}} = B\mathbf{y} + g(\mathbf{y}) + u \tag{2}$$

where $y \in \mathbf{R}^n$ is the state vector of the response system, B is the $n \times n$ matrix of the system parameters, $g : \mathbf{R}^n \to \mathbf{R}^n$ is the nonlinear part of the response system and $u \in \mathbf{R}^n$ is the controller of the response system.

If A = B and f = g, then x and y are the states of two *identical* chaotic systems. If $A \neq B$ and $f \neq g$, then x and y are the states of two *different* chaotic systems.

For the anti-synchronization of the chaotic systems (1) and (2) using active control, we design a feedback controller u which anti-synchronizes the states of the master system (1) and the slave system (2) for all initial conditions $x(0), y(0) \in \mathbb{R}^n$.

If we define the anti-synchronization error as

$$e = y + x, \tag{3}$$

then the anti-synchronization error dynamics is obtained as

$$\dot{e} = By + Ax + g(y) + f(x) + u$$
 (4)

Thus, the global anti-synchronization problem is essentially to find a feedback controller u so as to stabilize the error dynamics (4) for all initial conditions $e(0) \in \mathbb{R}^n$, i.e.

$$\lim_{t \to \infty} \left\| e(t) \right\| = 0 \tag{5}$$

for all initial conditions $e(0) \in \mathbf{R}^n$.

We use Lyapunov stability theory as our methodology. We take as a candidate Lyapunov function

$$V(e) = e^T P e, (6)$$

where P is a positive definite matrix.

Note that $V : \mathbb{R}^n \to \mathbb{R}^n$ is a positive definite function by construction. We assume that the parameters of the master and slave systems are known and that the states of both systems (1) and (2) are measurable.

If we find a feedback controller u so that

$$\dot{V}(e) = -e^T Q e, \tag{7}$$

where Q is a positive definite matrix, then $\dot{V}: \mathbb{R}^n \to \mathbb{R}^n$ is a negative definite function.

Thus, by Lyapunov stability theory [24], the error dynamics (4) is globally exponentially stable and hence the condition (5) will be satisfied for all initial conditions $e(0) \in \mathbb{R}^n$. Then the states of the master system (1) and slave system (2) will be globally exponentially anti-synchronized.

III. ANTI-SYNCHRONIZATION OF IDENTICAL T SYSTEMS

In this section, we apply the active nonlinear control technique for the anti-synchronization of two identical T systems ([22], 2008).

Thus, the master system is described by the T dynamics

$$\dot{x}_{1} = a(x_{2} - x_{1})$$

$$\dot{x}_{2} = (c - a)x_{1} - ax_{1}x_{3}$$

$$\dot{x}_{3} = -bx_{3} + x_{1}x_{2}$$
(8)

where x_1, x_2, x_3 are the states of the system and a > 0, b > 0, c > 0 are parameters of the system.

The slave system is also described by the T dynamics as

$$\dot{y}_{1} = a(y_{2} - y_{1}) + u_{1}$$

$$\dot{y}_{2} = (c - a)y_{1} - ay_{1}y_{3} + u_{2}$$

$$\dot{y}_{3} = -by_{3} + y_{1}y_{2} + u_{3}$$

(9)

where y_1, y_2, y_3 are the states of the system and

$$u = \begin{bmatrix} u_1 & u_2 & u_3 \end{bmatrix}^t$$

is the nonlinear controller to be designed.

The T system (8) is a new 3-D chaotic system derived from the Lorenz system by Tigan and Dumitru ([22], 2008). The T system (8) is chaotic when

$$a = 2.1, b = 0.6$$
 and $c = 30.$

Compared with the Lü system ([25], 2002), the T system (8) has a wider parameter range and it displays more complex behaviour.

Figure 1 illustrates the chaotic portrait of the T system (8).

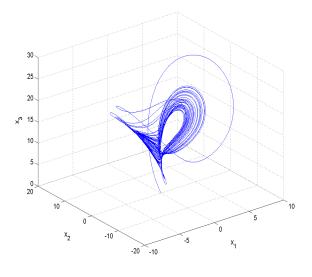


Figure 1. Chaotic Portrait of the T System (8)

The anti-synchronization error e is defined by

$$e_i = y_i + x_i, \quad (i = 1, 2, 3)$$
 (10)

The error dynamics is obtained as

$$\dot{e}_{1} = a(e_{2} - e_{1}) + u_{1}$$

$$\dot{e}_{2} = (c - a)e_{1} - a(y_{1}y_{3} + x_{1}x_{3}) + u_{2}$$

$$\dot{e}_{3} = -be_{3} + y_{1}y_{2} + x_{1}x_{2} + u_{3}$$

(11)

To find an anti-synchronizing controller, we first let

$$u_2 = u_{2a} + u_{2b} \tag{12}$$

where

$$u_{2b} = a(y_1y_3 + x_1x_3)$$

$$u_{3b} = -y_1y_2 - x_1x_2$$
(13)

Substituting (12) and (13) into (11), we obtain

$$\dot{e}_{1} = a(e_{2} - e_{1}) + u_{1}$$

$$\dot{e}_{2} = (c - a)e_{1} + u_{2a}$$

$$\dot{e}_{3} = -be_{3} + u_{3a}$$
 (14)

Next, we consider the candidate Lyapunov function

$$V(e) = \frac{1}{2}e^{T}e = \frac{1}{2}\left(e_{1}^{2} + e_{2}^{2} + e_{3}^{2}\right)$$
(15)

which is a positive definite function on \mathbf{R}^3 .

A simple calculation gives

$$\dot{V}(e) = -ae_1^2 + e_1u_1 + ce_1e_2 + e_2u_{2a} - be_3^2 + e_3u_{3a}$$
 (16)

Therefore, we choose

$$u_1 = -ce_2$$

$$u_{2a} = -e_2$$

$$u_{3a} = -be_3$$
(17)

Substituting (17) into (14), the error dynamics simplifies to

$$\dot{e}_1 = -ae_1 - (c-a)e_2$$

 $\dot{e}_2 = (c-a)e_1 - e_2$ (18)
 $\dot{e}_3 = -2be_3$

Substituting (17) into (16), we obtain

$$\dot{V}(e) = -ae_1^2 - e_2^2 - 2be_3^2 \tag{19}$$

which is a negative definite function on \mathbf{R}^3 since *a* and *b* are positive constants.

Hence, by Lyapunov stability theory [24], the error dynamics (18) is globally exponentially stable.

Combining (12), (13) and (17), the anti-synchronizing nonlinear controller u is obtained as

$$u_{1} = -ce_{2}$$

$$u_{2} = -e_{2} + a(y_{1}y_{3} + x_{1}x_{3})$$

$$u_{3} = -be_{3} - y_{1}y_{2} - x_{1}x_{2}$$
(20)

Thus, we have proved the following result.

Theorem 1. The identical T systems (8) and (9) are exponentially and globally anti-synchronized for any initial conditions with the nonlinear controller u defined by (20).

Numerical Results

For the numerical simulations, the fourth-order Runge-Kutta method with time-step 10^{-6} is used to solve the systems using MATLAB.

For the T system (8), the parameter values are taken as those which result in the chaotic behaviour of the system, *viz.* a = 2.1, b = 0.6 and c = 30.

The initial values of the master system (8) are taken as

 $x_1(0) = 5, x_2(0) = 4, x_3(0) = 8$

while the initial values of the slave system (9) are taken as

 $y_1(0) = 12, y_2(0) = 1, y_3(0) = 3$

Figure 2 shows the anti-synchronization between the states of the master system (8) and the slave system (9).

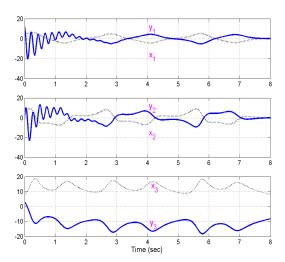


Figure 2. Anti-synchronization of Identical T Systems

IV. ANTI-SYNCHRONIZATION OF IDENTICAL CAI SYSTEMS

In this section, we apply the active nonlinear control technique for the anti-synchronization of two identical Cai systems ([23], 2007).

Thus, the master system is described by the Cai dynamics

$$x_{1} = \alpha(x_{2} - x_{1})$$

$$\dot{x}_{2} = \beta x_{1} + \gamma x_{2} - x_{1} x_{3}$$

$$\dot{x}_{3} = x_{1}^{2} - h x_{3}$$
(21)

where x_1, x_2, x_3 are the states of the system and α, β, γ, h are positive parameters of the system.

The slave system is also described by the Cai dynamics as

$$\dot{y}_{1} = \alpha(y_{2} - y_{1}) + u_{1}$$

$$\dot{y}_{2} = \beta y_{1} + \gamma y_{2} - y_{1}y_{3} + u_{2}$$

$$\dot{y}_{3} = y_{1}^{2} - hy_{3} + u_{3}$$

(22)

where y_1, y_2, y_3 are the states of the system and

$$\boldsymbol{u} = \begin{bmatrix} u_1 & u_2 & u_3 \end{bmatrix}^T$$

is the nonlinear controller to be designed.

The Cai system (21) is a new 3-D chaotic system derived by Cai and Tan ([23], 2007). The Cai system (21) is chaotic when

$\alpha = 20, \beta = 14, \gamma = 10.6$ and h = 2.8.

Figure 3 illustrates the chaotic portrait of the Cai system (21).

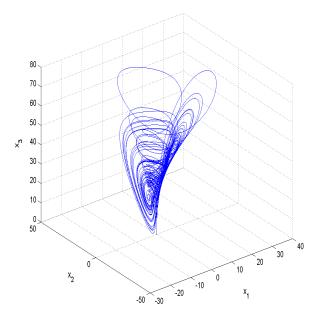


Figure 3. Chaotic Portrait of the Cai System (21)

The anti-synchronization error e is defined by

$$e_i = y_i + x_i, \quad (i = 1, 2, 3)$$
 (23)

The error dynamics is obtained as

$$\dot{e}_{1} = \alpha(e_{2} - e_{1}) + u_{1}$$

$$\dot{e}_{2} = \beta e_{1} + \gamma e_{2} - (y_{1}y_{3} + x_{1}x_{3}) + u_{2}$$

$$\dot{e}_{3} = -he_{3} + y_{1}^{2} + x_{1}^{2} + u_{3}$$
(24)

To find an anti- synchronizing controller, we first let

$$u_2 = u_{2a} + u_{2b}$$
(25)
$$u_3 = u_{3a} + u_{3b}$$

where

$$u_{2b} = y_1 y_3 + x_1 x_3$$

$$u_{3b} = -y_1^2 - x_1^2$$
(26)

Substituting (25) and (26) into (24), we obtain

$$\dot{e}_{1} = \alpha(e_{2} - e_{1}) + u_{1}$$

$$\dot{e}_{2} = \beta e_{1} + \gamma e_{2} + u_{2a}$$

$$\dot{e}_{3} = -he_{3} + u_{3a}$$
(27)

Next, we consider the candidate Lyapunov function

$$V(e) = \frac{1}{2}e^{T}e = \frac{1}{2}\left(e_{1}^{2} + e_{2}^{2} + e_{3}^{2}\right)$$
(28)

A simple calculation gives

$$\dot{V}(e) = (\alpha + \beta)e_1e_2 - \alpha e_1^2 + e_1u_1 + \gamma e_2^2 + e_2u_{2a} - he_3^2 + e_3u_{3a}$$
(29)

Therefore, we choose

$$u_1 = -(\alpha + \beta)e_2$$

$$u_{2a} = -(\gamma + 1)e_2$$

$$u_{3a} = 0$$
(30)

Substituting (30) into (27), the error dynamics simplifies to

$$\dot{e}_1 = -\alpha e_1 - \beta e_2$$

$$\dot{e}_2 = \beta e_1 - e_2$$

$$\dot{e}_3 = -he_3$$
(31)

Substituting (30) into (29), we also obtain

$$\dot{V}(e) = -\alpha e_1^2 - e_2^2 - he_3^2$$
 (32)

which is a negative definite function on \mathbf{R}^3 since α and h are positive constants.

Hence, by Lyapunov stability theory [24], the error dynamics (31) is globally exponentially stable.

Combining (25), (26) and (30), the anti-synchronizing nonlinear controller u is obtained as

$$u_{1} = -(\alpha + \beta)e_{2}$$

$$u_{2} = -(\gamma + 1)e_{2} + y_{1}y_{3} + x_{1}x_{3}$$

$$u_{3} = -y_{1}^{2} - x_{1}^{2}$$
(33)

Thus, we have proved the following result.

Theorem 2. The identical Cai systems (21) and (22) are exponentially and globally anti-synchronized for any initial conditions with the nonlinear controller u defined by (33).

Numerical Results

For the numerical simulations, the fourth-order Runge-Kutta method with time-step 10^{-6} is used to solve the systems using MATLAB.

For the Cai system (20), the parameter values are taken as those which result in the chaotic behaviour of the system, *viz.* $\alpha = 20$, $\beta = 14$, $\gamma = 10.6$ and h = 2.8.

The initial values of the master system (21) are taken as

$$x_1(0) = 4, x_2(0) = 10, x_3(0) = 6$$

while the initial values of the slave system (22) are taken as

$$y_1(0) = 1, y_2(0) = 5, y_3(0) = 12$$

Figure 4 shows the anti-synchronization between the states of the master system (21) and the slave system (22).

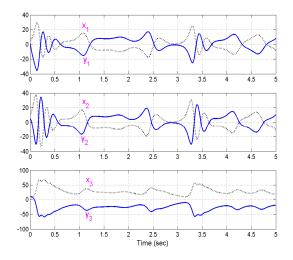


Figure 4. Anti-Synchronization of Identical Cai Systems

V. ANTI-SYNCHRONIZATION OF T AND CAI SYSTEMS

In this section, we apply the active nonlinear control technique for the anti-synchronization of non-identical T and Cai chaotic systems. As the master system, we consider the T system ([22], 2008) described by

$$x_{1} = a(x_{2} - x_{1})$$

$$\dot{x}_{2} = (c - a)x_{1} - ax_{1}x_{3}$$

$$\dot{x}_{3} = -bx_{3} + x_{1}x_{2}$$
(34)

As the slave system, we consider the Cai system ([23], 2007) described by

$$\dot{y}_{1} = \alpha(y_{2} - y_{1}) + u_{1}$$

$$\dot{y}_{2} = \beta y_{1} + \gamma y_{2} - y_{1} y_{3} + u_{2}$$

$$\dot{y}_{3} = y_{1}^{2} - h y_{3} + u_{3}$$
(35)

where all the parameters $a, b, c, \alpha, \beta, \gamma, h$ are positive real constants and $u = \begin{bmatrix} u_1 & u_2 & u_3 \end{bmatrix}^T$ is the nonlinear controller to be designed.

The anti-synchronization error e is defined by

$$e_i = y_i + x_i, \quad (i = 1, 2, 3)$$
 (36)

The error dynamics is obtained as

$$\dot{e}_{1} = \alpha(e_{2} - e_{1}) + (a - \alpha)(x_{2} - x_{1}) + u_{1}$$

$$\dot{e}_{2} = \beta e_{1} + \gamma e_{2} + (c - a - \beta)x_{1} - \gamma x_{2}$$

$$- y_{1}y_{3} - ax_{1}x_{3} + u_{2}$$

$$\dot{e}_{3} = -he_{3} + (h - b)x_{3} + y_{1}^{2} + x_{1}x_{2} + u_{3}$$
(37)

To find an anti-synchronizing controller, we first let

$$u_{1} = u_{1a} + u_{1b}$$

$$u_{2} = u_{2a} + u_{2b}$$

$$u_{3} = u_{3a} + u_{3b}$$
(38)

where

$$u_{1b} = -(a - \alpha)(x_2 - x_1)$$

$$u_{2b} = -(c - a - \beta)x_1 + \gamma x_2 + y_1 y_3 + a x_1 x_3 \quad (39)$$

$$u_{3b} = -y_1^2 - (h - b)x_3 - x_1 x_2$$

Substituting (38) and (39) into (37), we get

$$\dot{e}_{1} = \alpha (e_{2} - e_{1}) + u_{1a}$$

$$\dot{e}_{2} = \beta e_{1} + \gamma e_{2} + u_{2a}$$

$$\dot{e}_{3} = -he_{3} + u_{3a}$$
 (40)

Next, we consider the candidate Lyapunov function

$$V(e) = \frac{1}{2}e^{T}e = \frac{1}{2}\left(e_{1}^{2} + e_{2}^{2} + e_{3}^{2}\right)$$
(41)

A simple calculation gives

$$\dot{V}(e) = (\alpha + \beta)e_1e_2 - \alpha e_1^2 + e_1u_{1a} + \gamma e_2^2 + e_2u_{2a} - he_3^2 + e_3u_{3a}$$
(42)

Therefore, we choose

$$u_{1a} = -(\alpha + \beta)e_2$$

$$u_{2a} = -(\gamma + 1)e_2$$

$$u_{3a} = 0$$
(43)

Substituting (43) into (40), the error dynamics simplifies to

$$\dot{e}_1 = -\alpha e_1 - \beta e_2$$

$$\dot{e}_2 = \beta e_1 - e_2$$

$$\dot{e}_3 = -he_3$$
(44)

Substituting (43) into (42), we obtain

$$\dot{V}(e) = -\alpha e_1^2 - e_2^2 - he_3^2 \tag{45}$$

which is a negative definite function on \mathbf{R}^3 since α and h are positive constants.

Hence, by Lyapunov stability theory [24], the error dynamics (44) is globally exponentially stable.

Combining (38), (39) and (43), the anti-synchronizing nonlinear controller u is obtained as

$$u_{1} = -(\alpha + \beta)e_{2} - (a - \alpha)(x_{2} - x_{1})$$

$$u_{2} = -(\gamma + 1)e_{2} - (c - a - \beta)x_{1} + \gamma x_{2} + y_{1}y_{3} + ax_{1}x_{3} \quad (46)$$

$$u_{3} = -y_{1}^{2} - (h - b)x_{3} - x_{1}x_{2}$$

Thus, we have proved the following result. © 2010, IJARCS All Rights Reserved **Theorem 3.** The non-identical T system (34) and Cai system (35) are exponentially and globally anti-synchronized for any initial conditions with the nonlinear controller u defined by (46).

Numerical Results

For the numerical simulations, the fourth-order Runge-Kutta method with time-step 10^{-6} is used to solve the systems using MATLAB.

For the T system (34), the parameter values are taken as those which result in the chaotic behaviour of the system, *viz.* a = 2.1, b = 0.6 and c = 30.

For the Cai system (35), the parameter values are taken as those which result in the chaotic behaviour of the system, *viz.* $\alpha = 20$, $\beta = 14$, $\gamma = 10.6$ and h = 2.8.

The initial values of the T system (34) are taken as

$$x_1(0) = 4, x_2(0) = 8, x_3(0) = 6$$

while the initial values of the Cai system (35) are taken as

$$y_1(0) = 15, y_2(0) = 3, y_3(0) = 10$$

Figure 5 shows the anti-synchronization between the states of the T system (34) and the Cai system (35).

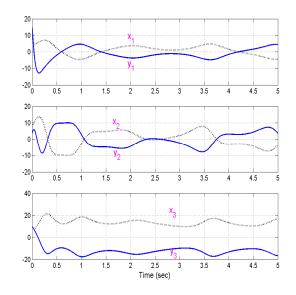


Figure 5. Anti-synchronization of T and Cai Systems

VI. CONCLUSIONS

In this paper, we have used active control method based on Lyapunov stability theory to achieve global chaos antisynchronization for the following 3-D chaotic systems.

- (A) Identical T systems (2008)
- (B) Identical Cai systems (2007)
- (C) Non-Identical T and Cai Systems

Since the Lyapunov exponents are not required for these calculations, the nonlinear control method is very effective and convenient to achieve global chaos anti-synchronization for identical and different T and Cai chaotic systems. Numerical simulations are also given to illustrate and validate the proposed active control method for the global chaos antisynchronization of the chaotic systems addressed in this paper.

VII. REFERENCES

- [1] K.T. Alligood, T. Sauer and J.A. Yorke, Chaos: An Introduction to Dynamical Systems, Springer, New York, 1997.
- [2] T.L. Carroll and L.M. Pecora, "Synchronization in chaotic systems", Phys. Rev. Lett., vol. 64, pp. 821-824, 1990.
- [3] M. Lakshmanan and K. Murali, Chaos in Nonlinear Oscillators: Controlling and Synchronization, World Scientific, Singapore, 1996.
- [4] S.K. Han, C. Kerrer and Y. Kuramoto, "D-phasing and bursting in coupled neural oscillators", Phys. Rev. Lett., vol. 75, pp. 3190-3193, 1995.
- [5] B. Blasius, A. Huppert and L. Stone, "Complex dynamics and phase synchronization in spatially extended ecological system", Nature, vol. 399, pp. 354-359, 1999.
- [6] K.M. Cuomo and A.V. Oppenheim, "Circuit implementation of synchronized chaos with application to communication", Phys. Rev. Lett., vol. 71, pp. 65-68, 1993.
- [7] L. Kocarev and U. Parlitz, "General approach for chaotic synchronization with applications to communications", Phys. Rev. Lett., vol. 74, pp. 5028-5031, 1995.
- [8] K. Murali and M. Lakshmanan, "Secure communication using a compound signal from generalized synchronizable chaotic systems", Phys. Lett. A, vol. 241, pp. 303-310, 1998.
- [9] E. Ott, C. Grebogi and J.A. Yorke, "Controlling chaos", Phys. Rev. Lett., vol. 64, pp. 1196-1199, 1990.
- [10] M.C. Ho and Y.C. Hung, "Synchronization of two different chaotic systems by using generalized active control," Phys. Lett. A, vol. 301, pp. 424-428, 2002.
- [11] L. Huang, R. Feng and M. Wang, "Synchronization of chaotic systems via nonlinear control," Phys. Lett. A, vol. 320, pp. 271-275, 2004.
- [12] H.K. Chen, "Global chaos synchronization of new chaotic systems via nonlinear control," Chaos, Solitons and Fractals, vol. 23, pp. 1245-1251, 2005.
- [13] J. Lu, X. Wu, X. Han and J. Lu, "Adaptive feedback synchronization of a unified chaotic system", Phys. Lett. A, vol. 329, pp. 327-333, 2004.
- [14] S.H. Chen and J. Lű, "Synchronization of an uncertain unified system via adaptive control", Chaos, Solitons and Fractals, vol. 14, pp. 643-647, 2002.
- [15] J.H. Park and O.M. Kwon, "A novel criterion for delayed feedback control of time-delay chaotic systems", Chaos, Solitons and Fractals, vol. 17, pp. 709-716, 2003.
- [16] X. Wu and J. Lü, "Parameter identification and backstepping control of uncertain Lu system", Chaos, Solitons and Fractals, vol. 18, pp. 721-729, 2003.
- [17] K. Murali and M. Lakshmanan, "Secure communication using a compound signal using sampled-data feedback", Applied Mathematics and Mechanics, vol. 11, pp. 1309-1315, 2003.
- [18] H.T. Yau, "Design of adaptive sliding mode controller for chaos synchronization with uncertainties", Chaos, Solitons and Fractals, vol. 22, pp. 341-347, 2004

- [19] G.H. Li, "Synchronization and anti-synchronization of Colpitts oscillators using active control", Chaos, Solitons and Fractals, vol. 26, pp. 87-93, 2005.
- [20] J. Hu, S. Chen and L. Chen, "Adaptive control for antisynchronization of Chua's chaotic system", Phys. Lett. A, vol. 339, pp. 455-460, 2005.
- [21] X. Zhang and H. Zhu, "Anti-synchronization of two different hyperchaotic systems via active and adaptive control", Internat. J. Nonlinear Science, vol. 6, pp. 216-223, 2008.
- [22] G. Tigan and D. Opris, "Analysis of a 3 D chaotic system," Chaos, Solitons and Fractals, vol. 36, pp.1315-1319, 2008.
- [23] G. Cai and Z. Tan, "Chaos synchronization of a new chaotic system via nonlinear control," Journal of Uncertain Systems, vol. 1, pp.235-240, 2007.
- [24] W. Hahn, The Stability of Motion, Springer, New York, 1967.
- [25] J. Lü and G. Chen, "A new chaotic attractor coined", International J. Bifurcation and Chao, vol. 12, pp. 659-661, 2002.

Author:



Dr. V. Sundarapandian is a Research Professor (Systems and Control Engineering) in the Research and Development Centre, Vel Tech Dr. RR & Dr. SR Technical University, Avadi, Chennai since September 2009. Previously, he was a Professor and Academic Convenor at the Indian Institute of Information Technology and Management-Kerala, Trivandrum. He earned his Doctor of Science Degree from the Department of Electrical and Systems Engineering, Washington University, St. Louis, Missouri, USA in May 1996. He has published over 90 research papers in refereed International Journals and presented over 100 research papers in National and International Conferences in India and abroad. He is an Associate Editor of the International Journal on Control Theory, Journal of Statistics and Mathematics, Journal of Electronic and Electrical Engineering, etc. He is a regular reviewer for reputed International journals on Control Engineering like International Journal of Control, Systems and Control Letters, etc. His research areas are: Linear and Nonlinear Control Systems, Optimal Control and Operations Research, Soft Computing, Mathematical Modelling and Scientific Computing, Dynamical Systems and Chaos, etc. He has authored two text-books for PHI Learning Private Ltd., namely Numerical Linear Algebra (2008) and Probability, Statistics and Queueing Theory (2009). He has given several key-note lectures on Modern Control Systems, Mathematical Modelling, Scientific Computing with SCILAB, etc.