

International Journal of Advanced Research in Computer Science

RESEARCH PAPER

Available Online at www.ijarcs.info

Cryptography of a Gray Level Image using a Novel Block Cipher Involving Feistel Structure and Modular Arithmetic

Dr. V. Umakanta Sastry* Department of Computer Science and Engineering SreeNidhi Institute of Science and Technology Hyderabad – 501 301, Andhra Pradesh, India vuksastry@rediffmail.com D. S. R. Murthy Department of Information Technology SreeNidhi Institute of Science and Technology Hyderabad – 501 301, Andhra Pradesh, India dsrmurthy@sreenidhi.edu.in

Dr. S. Durga Bhavani School of Information technology Jawaharlal Nehru Technological University Hyderabad (JNTUH) Hyderabad – 500 085, Andhra Pradesh, India sdurga.bhavani@gmail.com

Abstract: In this paper, we have made use of a novel block cipher involving Feistel structure and modular arithmetic for encrypting a Gray level image. The image is represented in the form of a matrix of size 256×256 , and this is divided into 32 parts, wherein each part is of size 32×64 . A key of size 8×8 is taken and it is transformed into a key of size 32×32 . This key is utilised in carrying out the computations required for encryption and decryption. As the cipher is a strong one, we find that no one can identify the original image by any means.

Keywords: Block Cipher, Gray level image, Feistel structure, Modular arithmetic, Encryption, Decryption and Encrypted image.

I. INTRODUCTION

The study of cryptography of images has been an interesting area of research in recent years. Most of the symmetric block ciphers [1–4] and the public key ciphers [5–7] are utilised in the development of the image cryptography. In all these investigations, security of images is achieved in a significant manner.

In a recent paper [8], we have developed a novel block cipher by using Feistel structure and modular arithmetic. In this analysis, we have made use of '+' operation instead of XOR operation, which was used in the classical Feistel cipher [9]. Here, we have shown that the cipher is a strong one as the length of the key is quite considerable and it leads to nonlinearities as we have included the key on both the sides of a portion of the plain text.

In the present paper, our objective is to study the encryption and decryption of a gray level image. To this end, we have followed the procedure which is the same as that utilised in [10].

In Section 2, we have presented the development of the procedure for the cryptography of a gray level image. In Section 3, we have given an example and illustrated the process. Finally, in Section 4, we have mentioned the computations carried out in this analysis and drawn conclusions.

II. DEVELOPMENT OF A PROCEDURE FOR THE CRYPTOGRAPHY OF A GRAY LEVEL IMAGE

Let us consider a plain text P having 2m² characters. This can be written in the form of a pair of square matrices denoted

as P_0 and Q_0 , in which each is having m² characters. Let K be a key (square) matrix of size m.

Now, the process of encryption and the process of decryption are governed by the relations

$$\begin{split} P_i &= Q_{i-1}, \\ Q_i &= (P_{i-1} + (F(Q_{i-1}, K)) \bmod N, \text{ for } i = 1 \text{ to } n, \end{split}$$

$$F(Q_{i-1}, K) &= (KQ_{i-1}K) \bmod N, \end{split}$$

and

$$Q_{i-1} = P_i$$
,
 $P_{i-1} = (Q_i + (F(P_i | K)) \mod N \text{ for } i = n \text{ to } 1$

$$\begin{split} P_{i-1} &= (Q_i + (F(P_i, K)) \text{ mod } N, \text{ for } i = n \text{ to } 1, \\ F(P_i, K) &= (KP_iK) \text{ mod } N. \end{split}$$

In the present analysis, N will be chosen appropriately. Here, n stands for the number of rounds of the iteration process.

The flow charts describing encryption and decryption are shown in Fig. 1.

(2.1)

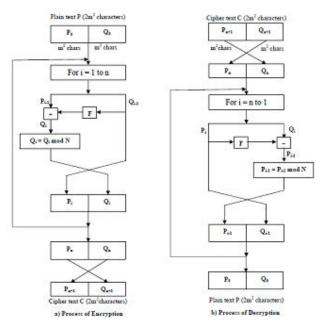


Figure 1. Schematic diagram of cipher

Here, we present the algorithms for encryption and decryption.

Algorithm for Encryption

- 1. Read P, m, n, N
- 2. $P_0 = \text{Left half of P}$
- $Q_0 = Right half of P$
- 3. for i = 1 to n
 - $\{ P_i = Q_{i-1} \}$
 - $F = (KQ_{i-1}K) \bmod N$
 - $Q_i = (P_{i-1} + F) \mod N$

4. $P_{n+1} = Q_n$

$$Q_{n+1} = P_n$$

5. $C = P_{n+1} \parallel Q_{n+1}$ /* \parallel stands for concatenation

/* || stands for concatenation

6. Write (C)

Algorithm for Decryption

- 1. Read C, m, n, N
- 2. P_{n+1} = Left half of C
- $Q_{n+1} =$ Right half of C 3. for i = n to 1

```
{
```

$$Q_{i-1} = P_i$$

F = (KP_iK) mod N
P_{i-1} = (Q_i - F) mod

$$P_{i-1} = (Q_i - F) \mod N$$

- $}{4. P_0 = Q_1}$
- $\begin{array}{c} \mathbf{P}_{0} = \mathbf{Q}_{1} \\ \mathbf{Q}_{0} = \mathbf{P}_{1} \end{array}$
- 5. $P = P_0 \parallel Q_0$
- 6. Write (P)

III. ILLUSTRATION OF THE CRYPTOGRAPHY OF AN IMAGE

Let us consider a small sample gray level image. Let this be represented in the form of a matrix containing 8 rows and 16 columns. This is given by

P =	001 001 001 001 001 001 017 001	001 002 010 003 010 001 026 Le	004 001 004 005 001 015 001 000	008 003 001 005 014 001 022 000 s ta	000 012 001 001 016 001 005 ke a		001 019 001 002 230 253	242	003 000 001 007 153 249 250	003 000 012 081 253 251 229	010 011 001 197 251 240 240		002 012 214 250 245 248 234	006 117 211 226 239 239 239 241	012 163 205 236 238 214 248	010 147 239 240 241 233 229,	(3.1) M
	17	15	173		027	27 065		032		065		017 076					
	23	232		L	072	069		032		185		069	082				
	02	027		179 10		033		083		097		073	032				
		065		084		43 0		69 10		153	153		213 1		163		
K =	18	184		028 0		005		069		031		166	109				(3.2)
	20	208		5 077		234		207		171		071	071 080				
			249)	101 05		57	57 09		5 191		037		132			
	12		107		032	0	85	11	.7	254	Ļ	165	0	87			
														-			

On applying the encryption algorithm given in section 2, we have

	c	·		"													
	176	322	268	258	278	346	134	278	172	302	280	138	222	134	254	182	
	264	238	210	180	150	116	400	304	398	398	212	234	292	160	286	090	
	240	122	318	092	446	112	132	068	334	418	312	290	340	140	106	342	
	348	462	344	134	138	450	210	366	204	218	320	402	174	270	486	402	
C =	140	096	282	112	100	370	210	056	034	172	252	254	238	106	156	034	(3.3)
	024	164	420	226	212	168	180	278	208	180	436	446	468	216	340	370	
	460	276	366	206	048	474	286	218	356	076	270	394	296	274	102	118	
	l044	330	160	362	242	338	170	326	368	102	356	458	370	254	234	254J	

This can be brought to the form of an image (Encrypted image) given in Fig. 2.




Figure 2. Encrypted form of the sample Image

On applying the decryption algorithm (Section 2) on the cipher text in (3.3), we get back the original plain text P.

The procedure described above can be adapted to any gray level image of any size by taking a suitable key and dividing the image into a set of subimages appropriately. In the next section, we describe the encryption and decryption processes of a real image.

IV. COMPUTATIONS AND CONCLUSIONS

Let us consider the image of Dr. S. Radhakrishnan, given in Fig. 3.



Figure 3 Image of Dr. S. Radhakrishnan

This gray level image is represented in the form of a matrix of size 256×256 . In order to carryout the process of encryption in a convenient manner, this image is divided into 32 parts, in which each part is of size 32×64 .

We consider a key matrix of size 32×32 , which is generated from the key matrix K of size 8×8 given in (3.2), by applying the procedure described in [10].

On using the key K of size 32 x 32, and the procedure mentioned in section 3, we have encrypted all the 32 parts of the image. Thus, we have found the cipher text corresponding to the entire image. This is exhibited in Fig. 4.




Figure 4. Encrypted form of the Entire image

On carrying out the process of decryption on all the 32 parts separately, we have got the original plain text and the corresponding image (Fig. 3).

All the computations in this analysis are carried out by writing C programs for the encryption and the decryption algorithms (given in section 2). We have used MATLAB in the development of encrypted image.

As the image corresponding to the cipher text is totally in a peculiar form, we conclude that no one can recognize it in the process of transmission. This is all due to the strength of the cipher.

V. REFERENCES

- José J. Amador, Robert W. Green, "Symmetric-key block cipher for image and text cryptography", International Journal of Imaging Systems and Technology (IJIST), Vol. 15, No. 3, pp.178–188, Oct 2005.
- [2] Kamlesh Gupta & Sanjay Silakari, "Efficient Image Encryption using MRF and ECC", International Journal of Information Technology and Knowledge Management (IJITKM), Vol. 2, No. 2, pp. 245-248, Jul – Dec 2009.
- [3] Abdulkarim Amer Shtewi, Bahaa Eldin M. Hasan, Abd El Fatah, A. Hegazy, "An Efficient Modified Advanced Encryption Standard (MAES) Adapted for Image Cryptosystems", IJCSNS International Journal of Computer Science and Network Security, Vol. 10 No. 2, pp. 226 – 232, Feb 2010.
- [4] Bibhudendra Acharya, Saroj Kumar Panigrahy, Sarat Kumar Patra, and Ganapati Panda, "Image Encryption Using Advanced Hill Cipher Algorithm", International Journal of Recent Trends in Engineering, Vol. 1, No. 1, May 2009.
- [5] Han Shui-hua Han and Yang Shuang-Yuan Yang, "An Asymmetric Image Encryption Based on Matrix Trans-

formation", ECTI Transactions on Computer and Information Technology, Vol.1, No.2, pp. 126–133, Nov 2005.

- [6] Ganesan, K. Singh, I. Narain, M., "Public Key Encryption of Images and Videos in Real Time Using Chebyshev Maps", Fifth International Conference on Computer Graphics, Imaging and Visualisation (CGIV '08), pp. 211 – 216, Aug. 2008.
- [7] K. Prasadh, R. Gnanajeyaraman, "Analysis of Chaotic-Chebyshev Polynomials using on Public Key Cryptosystems", Georgian Electronic Scientific Journal: Computer Science and Telecommunications, No. 6 (23), 2009.
- [8] V. U. K. Sastry, D. S. R. Murthy, S. Durga Bhavani, "A Novel Block Cipher involving Feistel Structure and Modular Arithmetic", International Journal of Computational Intelligence and Information Security (IJCIIS), ISSN: 1837-7823, Special Issue, Vol. 1, No. 4, pp. 48 -54, Jun 2010.
- [9] William Stallings, *Cryptography and Network Security, Principles and Practice*, Third Edition, Pearson, 2003.
- [10] V. U. K. Sastry, D. S. R. Murthy, S. Durga Bhavani, "Cryptography of a Gray Level Image Using a Modified Feistel Cipher", International Journal of Advanced Research in Computer Science (IJARCS), Sent for publication.

AUTHORS



Dr. V. U. K. Sastry is presently working as Professor in the Dept. of Computer Science and Engineering (CSE), Director (SCSI), Dean (R & D), SreeNidhi Institute of Science and Technology (SNIST), Hyderabad, India. He was Formerly Professor in IIT, Kharagpur, India and worked in

IIT, Kharagpur during 1963 – 1998. He guided 12 PhDs, and published more than 40 research papers in various international journals. He is a Member, Editorial Board and Reviewer of International Journal of Computational Intelligence and Information Security (IJCIIS), Senior Member of International Association of Computer Science and Information Technology (IACSIT) and Reviewer of International Journal of Computer and Network Security (IJCNS). His research interests are Network Security & Cryptography, Image Processing, Data Mining and Genetic Algorithms and published research papers in International Journal of Computer and Network Security (IJCNS), International Journal of Computer Theory and Engineering (IJCTE) and International Journal of Computational Intelligence and Information Security (IJCIIS).



Dr. S. Durga Bhavani is presently working as Professor in School of Information Technology (SIT), JNTUH, Hyderabad, India. She has more than 18 years of teaching experience. Her research area includes Evidential Reasoning, Cryptography and Image Processing. She has no. of research

publications to her credit.



Prof. D. S. R. Murthy obtained B. E. (Electronics) from Bangalore University in 1982, M. Tech. (CSE) from Osmania University in 1985 and presently pursuing Ph.D. from JNTUH, Hyderabad since 2007. He is presently working as Professor in the Dept. of Information Technology

(IT), SNIST since Oct. 2004. He earlier worked as Lecturer in CSE, NIT (formerly REC), Warangal, India during Sep. 1985 – Feb. 1993, as Assistant Professor in CSE, JNTUCE, Ananta-

pur, India during Feb. 1993 – May 1998, as Academic Coordinator, ISM, Icfaian Foundation, Hyderabad, India during May 1998 – May 2001 and as Associate Professor in CSE, SNIST during May 2001 - Sept. 2004. He worked as Head of the Dept. of CSE, JNTUCE, Anantapur during Jan. 1996 – Jan 1998, Dept. of IT, SNIST during Apr. 2005 – May 2006, and Oct. 2007 – Feb. 2009. He is a Fellow of IE(I), Fellow of IETE, Senior Life Member of CSI, Life Member of ISTE, Life Member of SSI, DOEACC Expert member, and Chartered Engineer (IE(I) & IETE). He is a Reviewer of International Journal of Advanced Research in Computer Science (IJARCS), International Journal of Computational Intelligence and Information Security (IJCIIS) and International Journal of Computational Intelligence and Information Security (IJCIIS). He is a member of International Association of Computer Science and Information Technology (IACSIT). He published a text book on C Programming & Data Structures. His research interests are Image Processing and Image Cryptography and published research papers in International Journal of Computer and Network Security (IJCNS), International Journal of Computer Theory and Engineering (IJCTE), International Journal of Computational Intelligence and Information Security (IJCIIS) and in International Journal of Advanced Research in Computer Science (IJARCS).